

IN MADISON/DANE COUNTY 2022 BUDGET ALLOCATIONS

November 1, 2022

Several public and private entities support the community's efforts to prevent and end homelessness by partnering with local nonprofit agencies providing a range of services. This report provides a snapshot of the current year investment by the following five main funding entities: United Way of Dane County (United Way); City of Madison Community Development Division (City); Dane County Human Services (County); State of Wisconsin Division of Energy, Housing, and Community Resources (State); and Department of Housing and Urban Development (HUD).

What is included:

- Investment in projects that specifically target people experiencing homelessness or at risk of homelessness: prevention, diversion, overnight and day shelters, outreach, transitional and permanent housing programs
- Cost of services, operation, and financial assistance for participants
- Budget allocations of the following funding sources:

FUNDING SOURCE	AMOUNT
City of Madison: General Purpose Revenue (City GPR)	
City tax levy allocated to the Community Development Division for	
homeless services	\$ 1,623,778
City of Madison: HUD Emergency Solutions Grant City of Madison	
Allocation (City ESG)	
Federal funds that can be used for prevention, emergency shelter,	
outreach, and rapid rehousing programs	\$ 192,650
State of Wisconsin: Emergency Solutions Grant/Housing Assistance	
Program/Homeless Prevention Program (State EHH)	
Federal and State funds allocated to Madison/Dane County that can	
support homeless prevention, emergency shelter, outreach, and	
rapid rehousing programs, and other housing programs	\$ 884,571
Dane County: General Purpose Revenue (County GPR)	
County tax levy allocated to the Human Services Department for	
homeless services	\$ 2,776,811
Dane County: HUD Community Development Block Grant/HOME	
(County CDBG/HOME)	
Federal funds that can be used to increase affordable housing, used	
in rapid rehousing programs	\$ 70,832
United Way Dane County: Campaign Funds (United Way)	\$ 1,734,659

Private funds raised by United Way Dane allocated to the Income Community Solutions Team for homeless services		
United Way of Dane County: Federal Emergency Management Agency Funds Administered Through United Way (United Way FEMA) Federal funds that can support emergency shelter and homeless	_	
prevention	\$	400,522
HUD Continuum of Care Grant (HUD CoC) Federal funds allocated to the Madison/Dane County CoC to support coordinated entry, transitional housing, rapid rehousing, and		
permanent supportive housing programs	\$	3,913,952
Total	\$	11,597,775

What is <u>not</u> included:

- Funding for the COVID-19 pandemic response¹
- Funding for projects accessed by many individuals and families experiencing homelessness but do not use homeless or housing status as part of the eligibility criteria (e.g. early childhood zone, tenant services, and mental health services funded by the county)
- Capital expenses such as development costs for new unit construction (e.g. city and county's affordable housing funds)
- Investment from any other funding sources (e.g. Runaway and Homeless Youth Program and PATH grants from the Department of Health and Human Services, business and community foundation contributions, and other agency fundraising revenue)

This report was prepared by the City of Madison Community Development Division on behalf of Homeless Services Consortium of Dane County Funder's Committee. Questions about the report can be directed to Sarah Lim, Community Development Specialist, at slim@cityofmadison.com.

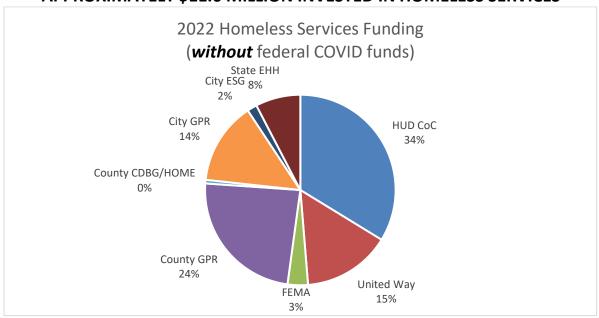
2

_

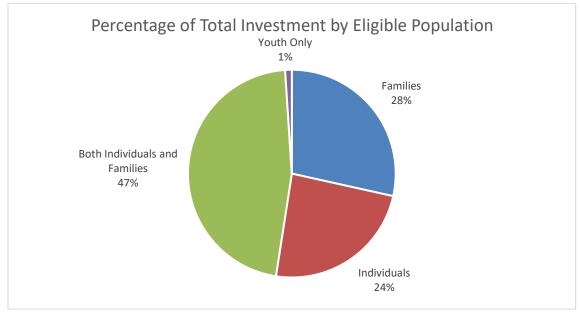
¹ Appendix A shows the funding information including COVID funds.

Approximately \$11.6 million was available to support homeless services in Madison/Dane County through the five main funding entities in 2022, without considering funding that became available with the COVID-19 pandemic. HUD-CoC funds were the biggest source at approximately \$3.9 million, followed by the County (\$2.8 million), City (\$1.8 million), and United Way (\$1.7 million).

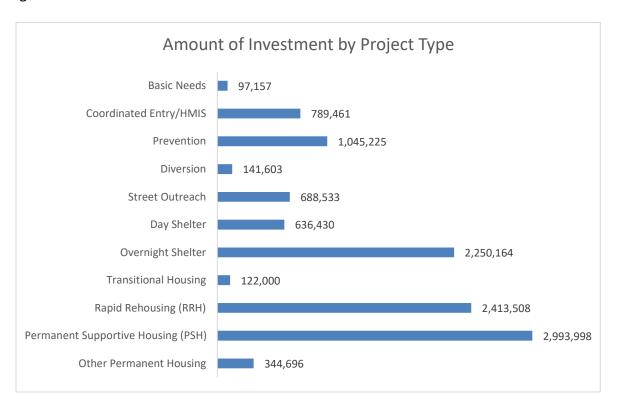




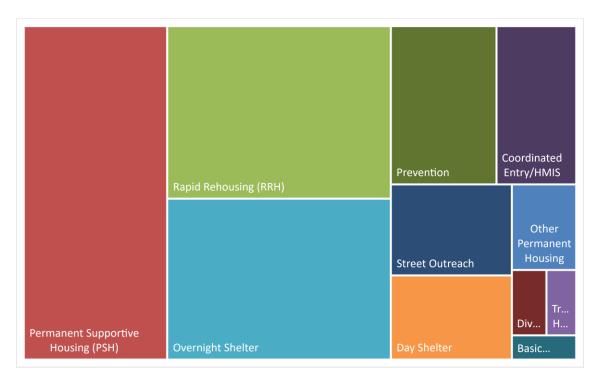
The levels of investment for projects targeting individuals and families were similar at 28% for individuals and 24% for families. In comparison, individuals made up 70% of the total population experiencing homelessness and families made up 30% according to the 2022 Point-in-Time Count.

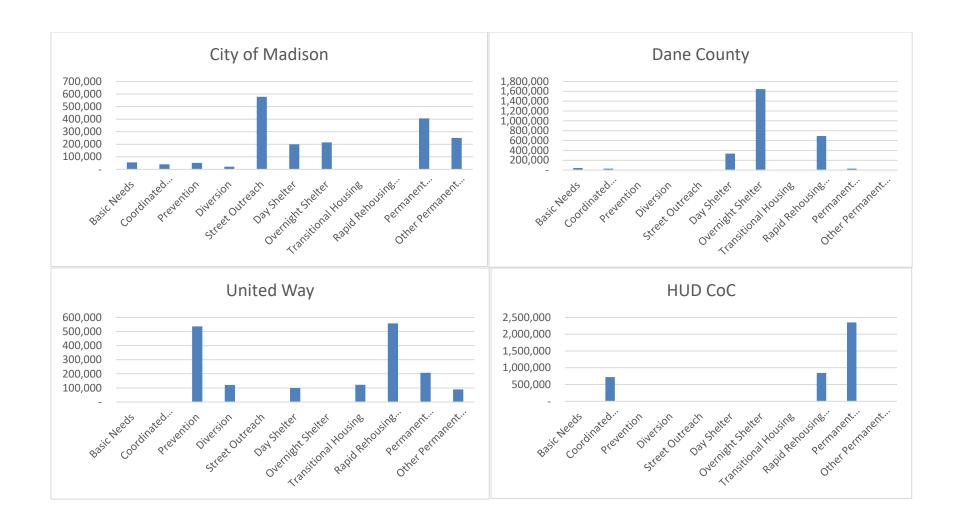


Permanent Supportive Housing received the most funding (26%) out of all identified strategies, followed by Rapid Rehousing (21%) and overnight shelter (20%). Prevention and diversion programs received 10% of the total available funds.



Proportion of Investment by Project Type





Appendix A

HUD CoC	United Way	FEMA	County GPR	County CDBG/HOME	County CDBG- CV	County American Rescue Plan Funds	City GPR	City ESG	City CDBG-CV	City American Rescue Plan Funds	State EHH
3,913,952	1,734,659	400,522	2,776,811	70,832	472,485	15,750,670	1,623,778	192,650	1,800,000	2,451,626	884,571

